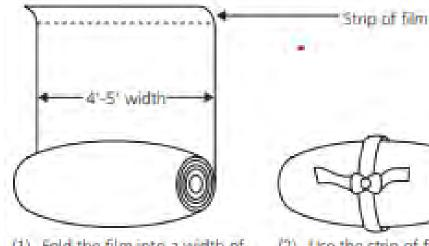


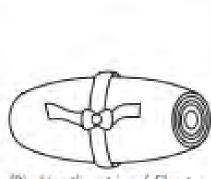
RECYCLE YOUR BOAT SHRINK WRAP

PROPERLY PREPARE SHRINK WRAP:

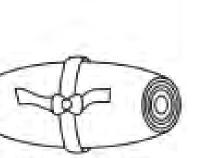
KEEP SHRINK WRAP CLEAN AND DRY REMOVE WOOD, ZIPPERS, VENTS, ROPE, TAPE, ETC.

PLACE ONLY WRAP IN THE DESIGNATED CONTAINER **BUNDLE AND TIE WITH EXCESS WRAP** PLACE TIED WRAP AS FAR BACK AND AS HIGH AS POSSIBLE INTO THE CONTAINER TO SAVE ROOM





- (1) Fold the film into a width of 4-5 feet, roll the film up and then cut off a strip of film from the end of the roll.
- (2) Use the strip of film to tie the bundle.



REUSE:

REDUCE:

REMOVE SHRINK WRAP CAREFULLY SO IT CAN BE REUSED THE * FOLLOWING SEASON: MOST WRAPS CAN BE USED 2 TO 3 TIMES.

INVEST IN A TRADITIONAL BOAT COVER, WHICH CAN LAST 10-15

* YEARS AND WILL PAY FOR ITSELF WITHIN 3 - 5 YEARS THROUGH

FUTURE TIPS FOR WASTE REDUCTION

HELP FOSTER A VIBRANT AND HEALTHY LAKE BY FOLLOWING THESE GUIDELINES

SAVINGS IN WINTERIZATION.

SHRINK WRAP CAN BE RECYCLED FREE OF CHARGE AT SUSSEX COUNTY MUNICIPAL UTILITIES AUTHORITY MONDAY - SATURDAY 7:00 AM - 2:00 PM FOR MORE INFORMATION PLEASE VISIT: SCMUA.ORG

